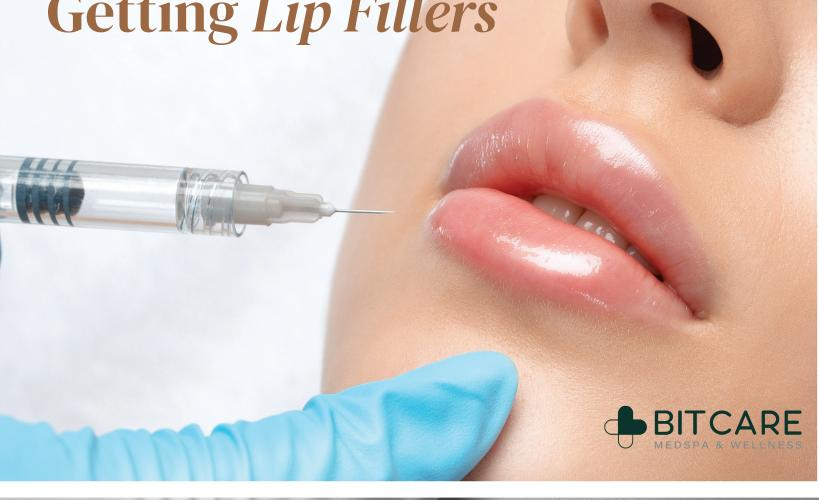
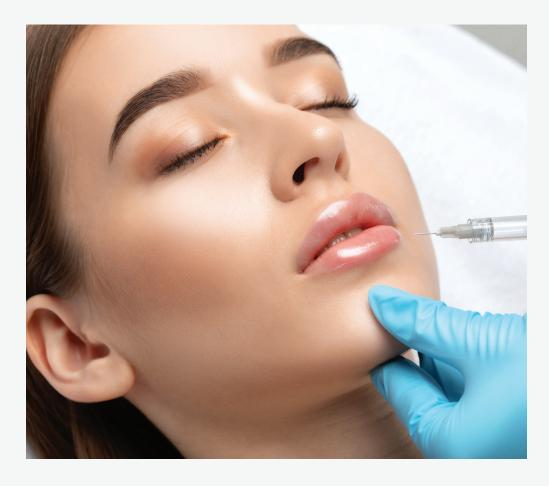
The Essential Guide: You Must Know Before Getting Lip Fillers





Introduction

Welcome to "The Essential Guide: You Must Know Before Getting Lip Fillers." This comprehensive ebook aims to provide you with valuable information and insights into the world of lip fillers. Whether you're considering enhancing your lips or simply curious about the proce-

dure, this guide will equip you with the knowledge needed to make an informed decision. We'll explore the key aspects you should understand before undergoing lip filler treatments, ensuring a safe and satisfying experience. Let's dive in!




Table of Contents:

Step 1: Understanding Lip Fillers	3
Step 2: Choosing the Right Practitioner	4
Step 3: Managing Expectations	6
Step 4: Aftercare and Maintenance	7
Overview: Empowered Decisions for Beautiful Lips	8



Step 1: Understanding Lip Fillers



Lipfillers 101: What are lipfillers, and how do they work? In this chapter, we'll explore the various types of lip fillers, including their ingredients and how they can enhance your

lips. We'll also discuss the different techniques used during the procedure and how long the effects typically last.



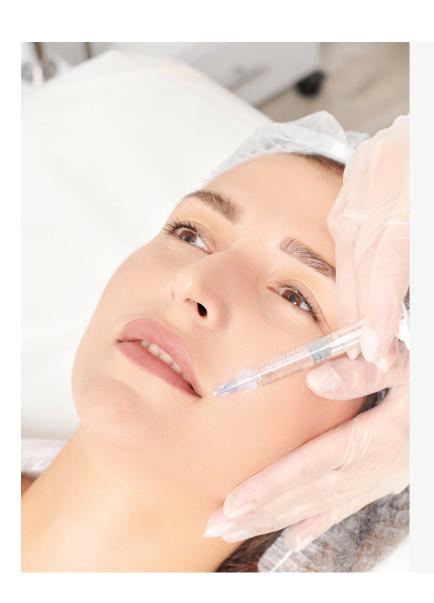
Step 2: Choosing the Right Practitioner

The importance of selecting a qualified practitioner cannot be emphasized enough. In this chapter, we'll guide you through the process of finding a reputable professional for your lip filler treatment. We'll cover essential factors to consider, such as credentials, experience, and reviews, ensuring your safety and satisfaction.






Things to consider when choosing your injector include:



- · Is your injector onsite every day?
- Is there a doctor present in the clinic daily?
- Does your clinic have protocols in place in case of complications?
- What procedures are in place in case of an after-hours complication?
- How long has your injector been practicing for?



Step 3: Managing Expectations



Setting realistic expectations is crucial when considering lip fillers. In this chapter, we'll discuss the importance of communication with your practitioner to achieve the desired results. We'll also address common misconceptions, showcasing before-and-after photos to provide a clearer understanding of what to expect.



Step 4: Aftercare and Maintenance



Your journey doesn't end once you've had lip fillers. Proper aftercare and maintenance are crucial for long-lasting results and a healthy recovery. In this final chapter, we'll provide you with

practical tips on how to care for your lips post-treatment. We'll also discuss touch-up sessions and how to maintain your desired look over time.

Overview: Empowered Decisions for Beautiful Lips

Congratulations on completing "The Essential Guide!

You Must Know Before Getting Lip Fillers." Armed with the knowledge gained from this ebook, you are now equipped to make informed decisions about lip fillers. Remember, beauty is personal, and your choices should always prioritize your health, well-being, and self-confidence. We wish you the best on your lip enhancement journey!

Beforecare tips to Follow:



Avoic exposure to direct sunlight or extreme heat for at least 24 hours before treatment.



inform your healthcare provider if you have any ollergies.



Avoid taking vitamins that may thin your blood for at least a week before treatment.



Avoid smoking for at least 24 hours before your treatment.



Arrive at your appointment we I-rested ond without expessive stress or anxiety.



Discuss any questions or concerns with your healthcare provider before your treatment.



A ftercare tips to Follow:



Avoid rauching or applying pressure to the treated area for at least 24 hours.



Avoidistrenuous exercise for 24 hours ofter your treatment



Avoid lying down or sleeping on the treated area for at least a hours after treatment.



Apply cold compresses or ide pocks to reduce swelling or bruising



Stay hydrated by drinking plenty of water after your treatment.



Bon't apply make up at east for 24 hours after the treatment



Before & After Images:



A re you considering lip fillers?

Don't take the plunge without reading this essential guide first!

"The Essential Guide: You Must Know Before Getting Lip Fillers" provides you with the knowledge and insights necessary to make informed decisions about lip enhancement.

From understanding the procedure to managing expectations and aftercare, this comprehensive guide ensures your safety and satisfaction.

Empower yourself with the information you need for beautiful, natural-looking lips.